Great Eastern Medical School & Hospital, Ragolu, Srikakulam CMES & ZONAL CMES

S.No	Department	CME Theme	Date	CME/Zonal CME	Credit Hours
1	Radiodiagnosis	Hot Thoughters Unlimited	30th June & 1st July 2018	СМЕ	4
2	Community Medicine	CME on LEPROSY	22nd June 2018	CME	ı
3	Respiratory Medicine	WANTED: LEADERS FOR A TB-FREE WORLD YOU CAN MAKE HISTORY, END TB	26th May 2018	CME	2
4	Dermatology	Recent Advances in Alopecia	22nd April 2018	СМЕ	2
5	OBGY	Post Partum Haemorrhage	14th April 2018	CME	-
6	Pathology	Update in Haematology	11th March 2018	CME	2
7	General Medicine	Andhra Pradesh Chapter of Association of Physicians of India, Srikakulam Branch	17th December 2017	СМЕ	-
8	Radiodiagnosis	MRI Imaging : A Primer for New Entrants in to Radiology	9th & 10th December 2017	CME	4
9	Radiodiagnosis	Breast Imaging : A Primer for New Entrants in to Radiology	27th & 28th october 2017	CME	4
10	Radiodiagnosis	Techniques, Procedures and Imaging Anatomy for Post Graduate Students in Radiology	29th, & 30th July 2017	СМЕ	4
11	Medical Education	CME In Medical Education	4th May 2016	CME	2
		ZONAL CMES			
12	Microbiology	An update on Sterilization & Disinfection	22nd October 2017	Zonal CME for Postgraduates	2
13	Pharmacology	Noval Approaches in Pharmacotherapeutics	29th October 2017	Zonal CME for Postgraduates	-
14	Community Medicine	Universal Health Coverage (UHC)	8th April 2018	Zonal CME for Postgraduates	-
15	Orthopaedics	Clinical Examination in Orthopaedics	3rd June 2018	Zonal CME for Postgraduates	-
16	OBGY	To uplift standards of the PG Medical Students	10th June 2018	Zonal CME for Postgraduates	2





CONTINUING MEDICAL EDUCATION PROGRAM

THEME: "HOT THOUGHTERS UNLIMITED"

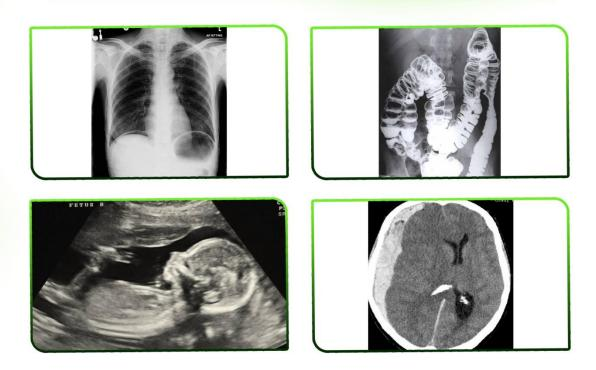
Pate

30th June- 01st July 2018

Venue

Hospital Auditorium, 4th floor GREAT EASTERN MEDICAL SCHOOL & HOSPITAL, Ragolu, Srikakulam





We are pleased to announce the "Interactive Hotseat Spotters – Unlimited in Radiological Imaging" CME 2018, conducted by the Department of Radiodiagnosis, Great Eastern Medical School & Hospital, Srikakulam in association with KIMS, Secunderabad scheduled from 29 to 30th June 2018. Recognition of a wide range of clinical images is the aim and very purpose of training in Radiodiagnosis. Every single "Spotter Image" is a potential subject for a lengthy discussion. As a deviation from the routine didactic lectures or demonstrations, the theme of this CME is to display and discuss a galaxy of images comprising of vast clinical material compilation. Audience participation is the key objective for this CME. The students of Radiology are catered with an array of usual and unusual images to prepare themselves for instant identification of the image. The modules of the Scientific Program include different functional systems under the imaging umbrella.



GREAT EASTERN MEDICAL SCHOOL & HOSPITAL CONTINUING MEDICAL EDUCATION PROGRAM



Theme: Hot Thoughters Unlimited

SCIENTIFIC PROGRAMME - DAY 1& 2 - 30th - 01st July 2018

		3. J, _3.3
TIME	PROGRAM	FACULTY
9.00 - 9.30	Chest Imaging	Dr.Sridhar
9.30 - 10.00	Gastrointestinal System	Dr.Ram Mohan
10:00 - 10:30	Soft Tissues	Dr. V.R.K. Rao
10.30 - 11.00	Genito Urinary System	Dr. Varma
11.00 -11.15	COFFEE BREAK	
11.15 - 11.45	Paediatric radiology	Dr.Ram Mohan
11.45 - 12.15	Hepatobiliary system	Dr.Sridhar
12.15 - 12.45	Male pelvis	Dr.Ram Mohan
12.45 - 1.15	Female pelvis	Dr.Ram Mohan
1.15 - 2.00	LUNCH BREAK	
2.00 - 2.30	Gyanec. Imaging	Dr.Varma
2.30 - 3.00	Ultrasonography	Dr.Ram Mohan
3.30 - 4.00	Breast Imaging	Dr.Ram Mohan
4.00 - 4.15	TEA BREAK	
4.15 - 05.00	The Jeopardy Game & Teasers	Dr.Ram Mohan
	Day 2 (01 July, Sunday)	
9.00 - 10.00	Obstetrics	Dr.Ram Mohan
10.00 - 10.30	Musculoskeletal system	Dr.Ram Mohan
10.30 - 11.00	Spine Radiology	Dr.V.R.K.Rao
11.00 - 11.15	COFFEE BREAK	
11.15 - 11.45	Emergency radiology	Dr.V.R.K.Rao
11.45 - 12.15	Head neck imaging	Dr.Ram Mohan
12.15 - 01.00	Neuroradiology	Dr.V.R.K.Rao
1.00 - 1.30	Cardiovascular Radiology	Dr.Ram Mohan
1.30 - 2.30	LUNCH BREAK	
2.30 - 4.00	The Jeopardy Game & Teasers	Dr.V.R.K.Rao
4.00 - 4.30	Tea & Discussion	
	APMC Awarded 4 Credit hour	rs en

DEPARTMENT OF COMMUNITY MEDICINE, GEMS & H, SRIKAKULAM

CME ON LEPROSY

Programme schedule-

Date – 22-06-2018

Venue- Hospital Lecture Gallery

Time	Topic	Speakers
9am- 9.30 am	Registration	Dr Y Neelima
		Mr D Murali Mohana Rao
9.30 am- 10 am	Pre test	Dr Samina , Dr Srikanth Reddy
		Dr T R Dhanalatha
10-10.30 am	Inauguration	Dr I Jyothi Padmaja –
		Principal- GEMS Srikakulam
		Dr Giridhar Gopal-
		(M.S). GEMS& H, Srikakulam
		Dr Dhananjaya Sharma -
		HOD, Community Medicine
10.30 am – 11.00 am	Epidemiology of leprosy	Dr B. Shubhangi
		Deputy Director (Epid)
		CLTRI,Chennai
11am -11.30 am	Lepra reactions & management	Dr Sandhanalakshmi
		Medical Officer,
		CLTRI,Chennai
11.40am – 12.10 pm	Disability Prevention Medical	
	Rehabilitation & Reconstructive Surgery	Dr Sandhanalakshmi
12.10 pm – 1.45 pm	Demonstrations	Dr B. Shubhangi /
		Dr Sandhanalakshmi
1.45 - 2.15 pm	Lunch break	
2.30 -4 pm	Recent updates in leprosy	Dr B. Shubhangi
4pm- 4.30 pm	Post test	Dr Akshay Salgar,
		Dr Satyajit Pattnaik

** ** ** **



GREAT EASTERN MEDICAL SCHOOL & HOSPITAL Department of Obstetrics & Gynaecology ZONAL CME PROGRAM SCHEDULE

As per Dr. NTRUHS CME PROGRAM TO ORIENTATION TO POST GRADUATES UNIVERSITY EXAMINATIONS.

Date: 10-06-2018

9:00 AM - 9:30 AM Introduction to University exam pattern			
3.567411 3.567411	meroduction to omversity e	Dr.Nagamani	
		Professor,	
		Department of OB & GY,	
	Case Presentation -	AMC,Visakhapatnam.	
9:30 AM – 10:30 AM	Anaemia in Pregnancy -	Dr.Ch.Rambabu	
	P.G. from GEMS.	Associate Professor,	
		Department of OB & GY,	
		GEMS,Ragolu, Srikakulam.	
		Dr.Leela	
	Lecture on recent		
10:30 AM – 11:15 AM	advances in Screening for	FRCS, Consultant,	
	cervical cancer	Tata cancer institute, Visakhapatnam.	
		Dr.Vivekananda	
	Lecture on recent	Di. vivekananda	
11:15 AM-12:00 PM	advances in Screening &	Department of Endocrinology,	
	Management of GDM	AMC, Visakhapatnam.	
	Pedagogy by PGS	7 III C, V ISAKHAPAHAMI.	
	1.Non invasive fetal		
	testing		
12:00 PM – 12:15 PM	2.Revised partograms		
	3.Proteinuria in		
	pregnancy		
		Dr. Durga	
12:15 PM – 12:45 PM	Lecture on hormone	Assistant Professor,	
12.15 PIVI – 12.45 PIVI	therapy of DUB	Department of OB & GY,	
		KGH, Visakhapatnam	
	Pedagogy by PGS		
	4. Uterine transplantation		
12:45 PM - 1:00 PM	5.Immunotherapy in		
	gynecological malignancy		
	6.Kisspeptin		
	Case Presentation – Fetal	Dr. Sandhyasri Panda	
1:00 PM – 2: 00 PM	Growth restriction - P.G. from AMC.	Professor,	
		Department of OBGY,	
		MIMS, Vizianagaram.	
(P.T.O)			

	LUNCH	
2: 00 PM – 2: 30 PM		
		Dr.S.Rani Reddy
	Case Presentation –	Professor & HOD,
2:30 PM - 3:30 PM	Pelvic Organ Prolapse -	Department of OBGY,
	P.G. from MIMS.	GEMS & H, Ragolu,
		Srikakulam
	Lecture on epigenetics –	Dr. Sandhyasri Professor,
3:30 PM - 4:00 PM		Department of OBGY,
	in fetel growth	MIMS, Vizianagaram.
	Specimens and	Dr.I.Sai Samyukta
	Instruments in viva	Assistant Professor,
4:00 PM - 5:00 PM		Department of OBGY,
		GEMS & H, Ragolu,
		Srikakulam
	Valedictory	
5:00 PM - 5:30 PM	-	
3.00 F WI - 3.30 F WI		

APMC Awarded 2 Credit Hours



GREAT EASTERN MEDICAL SCHOOL & HOSPITAL Department of Orthopaedics

ZONAL CME PROGRAM FOR P.G MEDICAL STUDENTS "Clinical Examination in Orthopaedics"

Date: 03.06.2018

TIME	TOPIC	SPEAKER
		Dr. S. Sasi Bhushan Rao
9:00 - 9:30 AM	Examination of Shoulder (Lecture – I)	Professor of Orthopaedics
	· · · · · · · · · · · · · · · · · · ·	MIMS, Vizianagaram
		Dr. Ch. Murali Krishna
9:30 - 10:00 AM	Examination of Knee (Lecture – II)	Assoc.Prof of Orthopaedics
	,	RIMS, Srikakulam
10:00 - 10:15 AM	INAUGU	JRATION
	To do days	Dr. P. Sivanand
10:15 - 11:15 AM	Examination of HIP	Professor of Orthopaedics
	(Lecture – III)	RIMS, Srikakulam
11:15 - 11:30AM	TEA F	BREAK
		Dr. P. Sivanand
11:30 – 12:00 Noon	Case Discussion	Professor of Orthopaedics
11.00 12.00110011	Long Case – I (HIP)	RIMS, Srikakulam
		Dr. P. Ashok
12:00 - 12:30 PM	Examination of Spine (Lecture – IV)	Professor of Orthopaedics
12.00 12.001111	Eminimum of Spine (Eccture 117)	AMC, Visakhapatnam
		Dr. P. Ashok
12:30 - 1:30 PM	Case Discussion	Professor of Orthopaedics
	Long Case – II (Spine)	AMC, Visakhapatnam
1:30 - 2:00 PM	LUNCH	
		Dr. M. Venkateswara Rao
2:00 – 2:30 PM	High Fibular Osteotomy for OA Knee	Professor & HOD of Orthopaedics
	(Lecture – V)	MIMS, Vizianagaram
		Dr. Y. Subba Reddy
2:30 – 3:00 PM	Short Case Discussion - I	Professor of Orthopaedics
		GEMS, Ragolu
		Dr. B. Komala Rao
3:00 – 3:30 PM	Short Case Discussion - II	Assoc.Prof of Orthopaedics
		GEMS, Ragolu
		Dr.V. Ramesh
3:30 – 4:00 PM	Short Case Discussion - II	Assoc.Prof of Orthopaedics
		GEMS, Ragolu
4:00 – 4:15 PM	TEA BREAK	
		Dr. M. Ambedkar
4:15 – 5:00 PM	X-Ray	Hony.Professor of Orthopaedics
		GEMS, Ragolu

Venue : College Lecture Gallery – I

Organising Secretary : Dr. K. Vamsi Krishna

PATRONS ORGANISING COMMITTEE

Dr. B. Bhaskar Rao, Chairman, GEMS Dr. Y. Subba Reddy, Prof of Orthopaedics, GEMS

Mr. B. Adwik, CEO, GEMS Dr. B. Komala Rao, Assoc.Prof, GEMS

Mr. S. Ram Mohan, CAO, GEMS Dr. V. Ramesh, Assoc.Prof, GEMS

Dr. I. Jyothi Padmana, Principal, GEMS Dr. Siva Prasad, Asst.Prof, GEMS

Dr. M. Ambedkar, Director, GEMS Dr. Sai Phani Chandra, Asst.Prof, GEMS

Dr. N. Giridhar Gopal, MS, GEMS Dr. Zeeshan, Asst.Prof, GEMS

Dr. T. Dinesh Kumar, Asst.Prof, GEMS


Dr. Praveen, Senior Resident, GEMS



GREAT EASTERN MEDICAL SCHOOL & HOSPITAL, RAGOLU, SRIKAKULAM



RNTCP – Is the Complete way for Control of Tuberculosis?



CONTINUING MEDICAL EDUCATION
DEPARTMENT OF RESPIRATORY MEDICINE
GEMS & HOSPITAL, RAGOLU, SRIKAKULAM
26th MAY 2018

THEME 2018-WANTED: LEADERS FOR A TB-FREE WORLD
YOU CAN MAKE HISTORY, END TB

SCIENTIFIC PROGRAM

9:00 AM	Registration		
9:30 AM	Inaguration		
9:45 AM	Microbiological Diagnosis of Tuberculosis	Dr.I.Jyothipadmaja M.D, Professor of Microbiology Principal, GEMS	
10:30 AM	MDR TB	Dr.T.Manmadha Rao, M.D Professor & HOD of Respiratory Medicine, GEMS	
11:15 AM	Tea Break		
11:30 AM	Principles and Practice of Chemotherapy	Dr.Sambasiva Rao, M.D Professor of Respiratory Medicine Superintendent, Chest Hospital Visakhapatnam.	
12:15 PM	Tuberculosis and HIV- Present Trends	Dr.P.Suryanarayana, M.D. Professor of Respiratory Medicine, GEMS.	
1:00 PM to 2:00 PM	M LUNCH		
2:00 PM	Is every Pleural effusion Tuberculosis Etiology? Evaluation & Management of Pleural Effusion, Endobronchial Tuberculosis	Dr.R.Sunil kumar, M.D Professor & HOD of Respiratory Medicine, RIMS, Srikakulam	
2:45 PM	Influence of Diabetes on Tuberculosis	Dr.K.Sudheer M.D Associate Professor of General Medicine, GEMS	
3:45 PM	Active case finding - the Role in control of T.B.	Dr.P.Thirupathi Rao, Senior Resident, Department of Respiratory Medicine, GEMS	
3:45 PM 4:15 PM		Senior Resident, Department of Respiratory Medicine, GEMS	

APMC AWARDED 2 CREDIT HOURS

on behalf of the Organizing committee for

the Continuing Medical Education Program

Invite you to attend the CME to be held in the

Department of Dermatology & Venereology and Leprosy, on

22nd-April-2018 at GREAT EASTERN MEDICAL SCHOOL & HOSPITAL RAGOLU, SRIKAKULAM

Theme:

Recent advances in Alopecia

Organizing committe

Dr. J. VijayaShree, Professor &HOD

Dr. P. Kiran Kanth ,Assistant Professor

Dr. J. Sushasini, Senior Resident

Patrons

Dr. B. Bhaskar Rao Chairman, GEMS

Mr Adwik CEO, GEMS

Mr S. Ram Mohan CAO, GEMS

Dr. M. Ambedkar Director, GEMS

Dr. I. Jyothi Padmaja Principal, GEMS

Dr. G. Giridhar Gopal Medical Superintendent, GEMS

Sunday, 22th April 2018

TIME PROGRAM		FACULTY NAME
8.00 – 9.00 am	Registrations and Breakfast	
9.00 – 09.45 am	Introduction of Alopecia and Classification of Alopecia	Dr.T.Sriharsha
09.45-10.30 am	Hair care for all and Related Problems	Dr. Gopichand
10.30 – 11.00 am	Inauguration	
11.00 – 12.00 pm	Systemic association of Alopecia	Dr.Niteshi Reddy
12.00- 01.00 pm	Hair Transplantation	Dr.M.Sanjay Kumar
01.00 – 02.00 pm	LUNCH BREAK	
02.00 – 03.00 pm	Treatment of alopecia	Dr.V. Anand Kumar
03.00 – 04.00 pm	Platelet Rich Plasma Treatment	Dr.T.Siddharth
04.00 - 04.15 pm	HIGH TEA	
04.15 – 05.00 pm	Scarring and Non Scaring Alopecia	Dr. T. Sriharsha
05.00 – 05.30 pm	Recent investigative approach to alopecia	Dr.Gopichand

Dr.M.Sanjay Kumar, Plastic Surgeon, GEMS Hospital, Srikakulam

Dr.T.Siddharth, Plastic Surgeon, Care Hospital, Visakapatnam.

Dr.Gopichand, Senior Consultant Dermatologist, Pinnacle Hospital, Visakapatnam

Dr.V.Anand Kumar, Senior Consultant Dermatologist, KIMS Hospital, Secunderabad

Dr.T.Sriharsha, Senior Consultant Dermatologist, Dr Cure Specalities Clinic, Visakapatnam

Dr.Niteshi Reddy, Senior Consultant Dermatologist, Narayana Medical College, Nellore.



GREAT EASTERN MEDICAL SCHOOL & HOSPITAL

DEPARTMENT OF OBSTETRICS AND GYNAECOLOGY

CME on

"POST PARTUM HAEMORRHAGE"

We cordially invite you to the Continuing Medical Education Program on 14-04-2018 at Hospital Auditorium, $4^{\rm th}$ Floor GEMS Hospital, Ragolu.

SCIENTIFIC PROGRAM SCHEDULE

9 :00 - 9:30 AM		Registration		
9:30 AM	Welcome Address			
	Topic	Speaker	Chairperson	
9:30 -9 :45 AM	Lecture on Definitions and Diagnosis of PPH	Dr. B.Soumya, Senior Resident, Department of OB & GY, GEMS & H, Ragolu, Srikakulam.	Dr.N.Bhaskara Rao, Professor & HOD, Department of OB & GY, GEMS & H, Ragolu,Srikakulam. Dr.Y.L.Narsingarao, Professor, Department of OB & GY, RIMS, Srikakulam.	
9:45 -10:00 AM	Prevention is better than Cure – PPH	Dr.D.Sridhar, Associate professor, Department of OB & GY, GEMS & H, Ragolu, Srikakulam	Dr.N.Bhaskara Rao, Professor & HOD, Department of OB & GY, GEMS & H, Ragolu, Srikakulam. Dr.Y.L.Narsingarao, Professor, Department of OB & GY, RIMS, Srikakulam.	

(PTO)

10:00 -10:30 AM	Inauguration		
10:30 -10:45 AM	Medical treatment of PPH	Dr. I.Vani, Associate Professor, Department of OB & GY, KGH, Visakhapatnam	Dr.Ch.Rambabu, Associate professor, Department of OB & GY, GEMS & H, Ragolu, Srikakulam Dr.D.Sridhar, Associate professor, Department of OB & GY, GEMS & H, Ragolu, Srikakulam
10:45 – 11:00 AM	Conservative Measures in PPH	Dr. S.Rani Reddy, Professor & HOD, Department of OB & GY, GEMS & H, Ragolu, Srikakulam	Dr.Ch.Rambabu, Associate professor, Department of OB & GY, GEMS & H, Ragolu, Srikakulam. Dr.D.Sridhar, Associate professor, Department of OB & GY, GEMS & H, Ragolu, Srikakulam.
11:00 - 11:15 AM		Tea Break	
11:15 – 12:30 PM	Lecture and demonstration of SR Cannula	Dr. H.Samartharam, Department of OB & GY, Sandhyaram Hospital, Consultant, Palakkad, Kerala.	Dr. S.Rani Reddy, Professor & HOD, Department of OB & GY, GEMS & H, Ragolu, Srikakulam. Dr.Sandhyasri Panda, Professor & HOD, Department of OB & GY, MIMS, Vizianagaram.
12:30 – 12:45 PM	Blood loss Assessment	Dr. I.Sai Samyukta, Assistant Professor, Department of OBGY, GEMS & H, Ragolu, Srikakulam.	Dr. M.Swaranalatha, Assistant Professor, Department of OB & GY, GEMS & H, Ragolu, Srikakulam.
12:45 - 1:30 PM	Blood and component therapy in PPH	Dr. Karishma Ashwin Doshi, Senior Resident, Department of Transfusion Medicine, AMC, Visakhapatnam.	Dr.Parvathi Associate professor, Department of OB & GY, RIMS, Srikakulam
1:30 - 2:00 PM	Surgical management of traumatic PPH	Dr.Ch.Rambabu, Associate professor, Department of OBGY, GEMS & H, Ragolu, Srikakulam.	Dr. M.Mohan Rao, Assistant Professor, Department of OB & GY, GEMS & H, Ragolu, Srikakulam.

Great Eastern Medical School & Hospital, Srikakulam (AP) Department of Community Medicine Dr.NTRUHS ZONAL C.M.E- Sunday (08/04/2018)

Theme: Universal Health Coverage (UHC)

Scientific Session

Time	Topic	Speake	r	
	REGISTRATION& BREAKFAST			
8.00 AM – 9.00AM				
09.00AM – 09.15AM	Pre-to			
		Dr.Ravi Kiran, Profess	or	
00 15 A M 10 00 A M	Universal Health Coverage:	Community Medicine, C	ayatri Vidya	
09.15AM – 10.00AM	Evolution & progress	Parishad Institute of Hea	lth Care &	
		Medical Technology, Vi	shakhapatnam.	
		Dr.S.P.Rao, Principal, O	Gitam Institute	
10.00AM – 10.45AM	Health Financing for UHC	of Medical Sciences & F	Research,	
		Vishakhapatnam.		
10.45AM – 11.15AM	INAUGURATION			
	Dr.Bayappa Redo		, Associate	
11.15AM – 12 NOON	Cross-sectoral cooperation for Professor, Community Medicine,			
11.13AW - 12 NOON	UHC Apollo Institute of Medical Sc		cal Sciences &	
		Research, Chitoor.		
		Dr. Sushant Kumar M	i shra, Prof. &	
12 00DM 12 45DM	UHC: Way forward & HOD, Community Medici		cine, GSL	
12.00PM – 12.45PM	Implementation challenges	Medical College & Gene	eral Hospital,	
		Rajahmundry.		
12.45PM – 01.30PM	LUNC	TT		
12.45PW1 - U1.5UPW1	LUNC	п		
			Faculty	
01.30PM- 03.00PM	Case Studies (Group Work)	Dr.Akshay Salgar	Community Medicine	
		Dr.Satyajit Pattnaik	GEMS	
03.00PM - 04.00PM	Presentation of Group Work & Discussion			
04.00PM – 04.15PM	Post-test & Feedback			
04.15PM - 05.00PM	Valedictory session			

Srikakulam district is one of thirteen districts in the Indian state of Andhra Pradesh. It is one of the nine coastal districts, located in the extreme northeastern direction of the state. It was formerly known as Chicacole. The district has many religious worship centres like Arasavalli temple of sun god, Srikurmam temple of Vishnu-Kurmavtar, Mukhalingamtemple of Shiva, Salihundam, Dantapuri which are Buddhist remnant sites.

There other tourist destinations like Telineelapuram Bird sanctuary.

There are many sun-kissed beaches like Baruva, Bhavanapadu,

Kalingapatnam, Mogadalapadu and Kallepalli.

GEMS Hospital has been serving the local populace with state of the art facilities such as ICU, fifteen fully equipped Operation Theatres, etc. and specialists from every faculty available round the clock at highly subsidised rates. The academic wing includes some of the best known people from every faculty to provide quality education to the students.

Last but not the least, the institution is conceived, erected and administered by a group mainly comprised of doctors with a vision to develop it into a world class destination for Medical Education and health services

CME ON UPDATES IN HEMATOLOGY

11th - March- 2018





Organized by

DEPT OF PATHOLOGY,



GREAT EASTERN MEDICAL SCHOOL & HOSPITAL (GEMS), SRIKAKULAM, ANDHRA PRADESH

Applied for 2 credit hours to APMC

VENUE: AUDITORIUM, GEMS HOSPITAL

SCIENTIFIC PROGRAM

Time	Topic	Speaker		
8:00 - 9:00AM	REGISTRATION A	ND BREAKFAST		
9:00- 9,45AM	HPLC - Dr.Pramod Shinde,	HPLC - Dr.Pramod Shinde, M.D.		
9:45-10:30AM	Updates in leukemia - Dr.Na	arender, M.D. D.M.		
10:30-11:00AM	INAGURATION			
11:00- 12:00PM	Approach to Anaemia - Dr. V	/ydehi, M.D.		
12:00 - 1:00PM	Hematopoietic stem cell transplant - Dr.Narender, D.M.			
1:00 - 2:00PM	LUNCH			
2:00 - 3:00PM	Approach to Pancytopenia - Dr.Sujatha, M.D.			
3:00 -4:00PM	Impact of Pre analytical error	s in laboratory		
	t	ests- Dr. Vydehi, M.D.		
4:00 - 4:15PM	HIGH TEA			
4:15 - 5:00PM	Rational use of Blood & its components - Dr. Karishma, M.D.			
5:00 - 5:30PM	Myelodysplastic Syndrome - Dr.Badri Dandapani, M.D.			

Organizing committee

Dr. Pramod shinde, Prof & HOD, GEMS & Hospital, M-9515385834 Dr.E. Giri Kumar, Asso.Prof, GEMS & Hospital, M-9908566599 Dr.P.J Naidu, Asso.Prof, GEMS & Hospital, M-8374998825 Dr.M.Shamili, Asst.Prof, GEMS & Hospital, M-9441348624

Dr.S.V.R.Raja Sekhar, Asst.Prof, GEMS & Hospital, M-8985307353

Dr.K.Venkateswara Rao, Tutor, GEMS & Hospital

Organising Secretary: Dr.P.J Naidu, Asso.Prof

Patroni

Dr. B.Bhaskar Rao. Chairman, GEMS
Dr.I.Jyothi Padmaja, Principal. GEMS
Mr.Adwik.B, CEO, GEMS
Mr.S.Ram Mohan, CAO, GEMS
Dr. M.Ambedkar, Director, GEMS
Dr.Giridhar gopal, Medical Superintendent, GEMS

REGISTRATION FORM

lame:				 	
leg no:				 	
esginatio	n:				
lospital :	· · · · ·				
1.1					
Ieal Choic	ce:	VEG	NONVEG		

Registration Details

ON/BEFORE	PG'S	CONSULTANTS
28/2/2018	300	400
11/3/2018	400	500

^{*}For Spot registration Prior intimation is requested.

For online registration:

Great Eastern Medical School & Hospital,

Current Account no- 071111011000418, Andhra Bank,

RCB Branch, Srikakulam, IFSC - ANDB0000711

Details can be send to - pathology@gems.edu.in

(Bus facility is available from visakhapatnam contact : Mr. Kumar- 7680945349)







CMEINVITATION

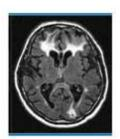


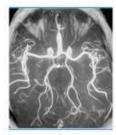
DEPARTMENT OF RADIODIAGNOSIS

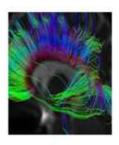
Theme: MRI imaging

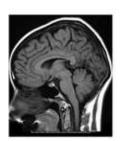
- A Primer for New Entrants into Radiology











Date: 9-10th December 2017

Venue: Great Eastern Medical School & Hospital, Hospital Auditorium, 4th floor Ragolu, Srikakulam

Live Transmission: at Auditorium 15th floor

KIMS Hospital, Secunderabad,

The program offers fundamentals of MRI principles and its applications in various neurological disorders including Spine to the beginners of Post graduation in Radiology. Learning is motivated by interactive participation which includes case based discussions after a preliminary knowledge of different pathologies such as CNS infections, trauma, tumors, degenerative diseases etc.,

A part from the basic knowledge of the clinical applications of MRI, the potential of MRI in the use of MR Angiography, Spectroscopy, Functional imaging, Diffusion Tractography and PerfusionImaging will be introduced to the students. Skills of preparing poster presentations at Conferences will be discussed. Key concepts of protocols for musculoskeletal and diffuse liver imaging techniques will be introduced using simplified mantras and mnemonics.

Faculty

Dr. Ram Mohan
Senior Consultant Radiologist,
Vijaya Diagnostics, Hyderabad

Dr. V. R. K. Rao Professor of Radiology, GEMS, Srikakulam

All are cordially invited to participate in the session.

You are requested to occupy the seats by 8:30am

Kindly keep your mobile phones in Silent / Vibration mode

Prof. V.R.K. Rao Chairman Organizing Committee Dr. Giridhar Gopal Organizing Secretary

(AP Medical Council awards 4 Credit Hours)

GREAT EASTERN MEDICAL SCHOOL & HOSPITAL

CONTINUING MEDICAL EDUCATION PROGRAM

Theme: Introduction of MRI to New Entrants into Radiology

SCIENTIFIC PROGRAMME - DAY I - 09th December 2017

TIME	PROGRAM	DOCTOR'S NAME
9.00 – 9.30	MRI : Basics what every resident must know	Dr. Ram Mohan
9.30 – 10.00	Key MRI Pulse sequences and their clinical applications	Dr. Ram Mohan
10.00 - 10.45	MR image contrast behavior with clinical emphasis	Dr. Ram Mohan
10.45 – 11.15	MR Imaging of Brain sulcal and gyral anatomy	Dr. Ram Mohan
11.15 – 12.15	MRI of Brain Hemorrhage	Dr. Ram Mohan
12.15 – 12.45	Case based review (Stroke, Dementia, and Demyelination)	Dr. Ram Mohan
12.15 – 12.45	Contrast media in MRI	Dr. Ram Mohan
12.45 – 2.00	LUNCH BREAK	
2.00 – 2.30	Diffusion weighted imaging in Stroke and beyond	Dr. Ram Mohan
2.30 – 3.30	MR Spectroscopy : Tips and tricks	Dr. Ram Mohan
3.30 – 4.00	Basic protocols for knee, shoulder, hip and wrist	Dr. Ram Mohan

GREAT EASTERN MEDICAL SCHOOL & HOSPITAL

CONTINUING MEDICAL EDUCATION PROGRAM

Theme: Introduction of MRI to New Entrants into Radiology

SCIENTIFIC PROGRAMME - DAY 2 - 10th December 2017

JOIL	THICH TOURALLE	Ditti Z - Tour Dec	CITIBEL 2017
TIME	PROGRAM		DOCTOR'S NAME
9.15 – 9.45	MSK imaging: Case based review	checklist approach	Dr.Ram Mohan
9.45 – 10.00	Abdominal MRI basics and protoc	ols	Dr.Ram Mohan
10.00 - 10.30	Imaging of diffuse and focal liver	disease	Dr.Ram Mohan
10.30 - 10.45	COFFEE BREAK		
10.45 - 11.15	MRCP : Basics, Indications and te	chnique : case based revie	w Dr.Ram Mohan
11.15 – 11.45	Imaging of extra hepatic abdome	n basics and protocols	Dr.V.R.K.Rao
11.45 – 12.15	Imaging of Male pelvis		Dr.V.R.K.Rao
12.15 - 12.45	Imaging of Female pelvis		Dr.Ram Mohan
12.45 – 1.15	Imaging of Orbit : key interpretat	ion - checklist	Dr.Ram Mohan
1.15 – 2.00	LUNCH BREAK		
2.00- 2.30 H	Head and neck imaging protocols		Dr.V.R.K.Rao
2.30 – 3.00	skull base imaging : algorithmic appr	oach with tips and tricks	Dr.V.R.K.Rao
3.00 - 3.15	TEA BREAK		
3.15 – 3.45	Degenerative disc disease mantras		Dr.Ram Mohan
3.45 – 4.15	Case based review (Backache, Mye	lopathy, Dysraphism)	Dr.Ram Mohan
4.15 – 4.45 1	MR Angiography techniques and app	plications	Dr.V.R.K.Rao

Dr. Ram Mohan, Senior Consultant Radilogist, Vijaya Diagnostics, Hyderabad Dr. V.R.K Rao, Professor of Radiology, GEMS, Srikakulam



GREAT EASTERN MEDICAL SCHOOL & HOSPITAL Department of Pharmacology ZONAL CME PROGRAM SCHEDULE

As per Dr. NTRUHS CME program to uplift standards of the PG medical students

Date: 29-10-2017

	Τ		
8:30 - 9:00 AM	Registration		
9:00 – 9:30 AM	Inauguration		
		Dr. B. Ramesh	
		Professor, HOD	
9:30 – 10:30 AM	Emerging molecular	Department of	
9.30 – 10.30 AIVI	therapies	Pharmacology	
		GIMSR, GITAM university,	
		Visakhapatnam	
		Dr. K.Chandra kala	
		Associate Professor	
10.20 11.20 444	Chronopharmacology	Department of	
10:30 – 11:30 AM		Pharmacology	
		Guntur medical college,	
		Guntur	
11:30 – 11:45 AM	Tea I	Break	
		Dr. D. Syamala	
		Professor, HOD	
	Reverse pharmacology	Department of	
11:45 – 12:30 PM	, , , , , , , , , , , , , , , , , , , ,	Pharmacology	
		Vice Principal	
		Rims, Srikakulam	
		Dr. N. Indira kumari	
		Professor, HOD	
	Stem cell therapy	Department of	
12:30 – 1:15 PM	,	Pharmacology	
		GEMS & H, Ragolu,	
		Srikakulam	
1:15 - 2:15 PM	Lunch		
		Dr. Neera Gupta	
		Associate Professor	
	Importance of therapeutic	Department of	
2:15 – 3:00 PM	guidelines in clinical practice	Pharmacology	
		GEMS & H, Ragolu,	
		Srikakulam	
		Dr. B.S. Patil & Dr. D. Rajesh	
		Assistant Professors	
		Department of	
3:00 - 4:00 PM	Quiz	Pharmacology	
		GEMS & H, Ragolu,	
		Srikakulam	
4.00 4.20 0.4	Valedictory function	STINGNUIGHT	
4:00 – 4:30 PM	valeuictory function		



GREAT EASTERN MEDICAL SCHOOL & HOSPITAL

Department of Microbiology ZONAL CME PROGRAM SCHEDULE An update on Sterilization & Disinfection

Date: 22.10.2017

8:30 - 9: 00 AM	Registration		
9: 00 - 9:30 AM	Inauguration		
9:30 - 10:00 AM	Introduction , Policy and procedures in CSSD	Dr. I. Jyothi Padmaja Prof. of Microbiology – GEMS & Hospital	
10:00 - 10:15 AM	Tea Break		
10:15 - 10:45 AM	Sterilization of Operation theatres	Dr. P. Samatha Prof. & HOD of Microbiology – GEMS & Hospital	
10:45 - 11:15AM	Sterilization Controls	Dr. Nitin Mohan Asst.Prof of Microbiology – GIMSR - Visakhapatnam	
11:15 - 11:45AM	Hand rubs	Dr. B. Radhika Asst.Prof of Microbiology – GEMS & Hospital	
11:45 - 12:15PM	Testing for disinfectants	Dr. Durga rani Assoc.Prof of Microbiology – GMC – Guntur	
12:15 - 1:00 PM	Surveillance of OT	Dr. D.S. Murthy Assoc.Prof of Microbiology – RMC - Kakinada	
1:00 - 2:00 PM	Lunch		
2:00 - 2:30 PM	Newer chemical disinfectants	Dr. K. Sridhar Assoc.Prof of Microbiology – GEMS & Hospital	
2:30 - 4:30 PM	Demonstration of sterilization controls	Mr. P.Bala Chandra Sekhar Asst.Prof of Microbiology – GEMS & Hospital	
4:30 - 5:00 PM	Valedictory function		

DEPARTMENT OF RADIODIAGNOSIS GREAT EASTERN MEDICAL SCHOOL & HOSPITAL, SRIKAKULAM

CONTINUING MEDICAL EDUCATION PROGRAM 27-28th (Friday & Saturday) October 2017

INVITATION

On behalf of the organizing committee for the CONTINUING MEDICAL EDUCATION PROGRAM,

I invite you to attend the CME &Workshop to be held in the DEPARTMENT OF RADIODIAGNOSIS,

GREAT EASTERN MEDICAL SCHOOL & HOSPITAL, SRIKAKULAM.

Theme: "Breast Imaging - A Primer for New Entrants into Radiology".

The program aims to offer basic understanding of techniques of Mammographyand breast ultrasound to the beginners of Postgraduation in Radiology, with interactive discussions and demonstrations including interpretation of normal and abnormal mammograms and a walk-through the image gallery sessions.

The topics include basic techniques of breast imaging, standardization of equipment, positioning, Anatomy, Interpretation of screening mammograms, signs of early breast cancer and role of radiologist in management of early breast cancerthrough interactive discussions. Short demonstration of image guided procedures has also been included in the program.

Prof.V.R.K.Rao Organizing Chairman Dr.Giridhar Gopal Secretary

Dr.JwalaSrikala Scientific Committee

DEPARTMENT OF RADIODIAGNOSIS GREAT EASTERN MEDICAL SCHOOL & HOSPITAL, SRIKAKULAM

"Breast Imaging - A Primer for New Entrants into Radiology"

SCIENTIFIC PROGRAM

TIME	PROGRAM	SPEAKER NAME
8.30 – 9.00 am	Registration	
9.00 – 9.15 am	Introductory Remarks	Dr.Jwala Srikala
9.15 – 9.45 am	Standardization of equipment	Dr.Annapurna,
9.45 – 10.15 am	Basic techniques of Sonography of breast	Dr.Jwala Srikala
10.15 -10.30 am	Anatomy of breast	Dr.Annapurna,
10.30 –10.45 am	COFFEE BREAK	
10.45 –11.15 am	Non palpable mass on Sonograhy	Dr.Jwala Srikala
11.15 - 11.45 am	Solid and Cystic breast lesions	Dr.Annapurna,
11.45 – 12.15 am	Morphological features of Malignant lesions of	
	breast	Dr.Jwala Srikala
12.15 -12.45 am	BI-RADS (Breast Imaging Reporting and Data System)	Dr.Annapurna
12.45 – 2.00 pm	LUNCH BREAK	
2.00- 2.30 pm	Doppler Sonography in Breast lesions	Dr.Jwala Srikala
2.30 – 3.00 pm	Mammography Equipment features	Dr.Annapurna
3.00 – 4.00 pm	Technique of Mammography for Radiographers	
	& Radiologists	Dr.Jwala Srikala
4.00 – 4.15 pm	COFFEE	

Saturday, 28th October 2017

TIME	PROGRAM	SPEAKER'S NAME
9.00 – 9.30 am	Benign lesions of breast on Mammography	Dr. Annapurna
9.30 – 10.00 am	Microcalcification	Dr. Jwala Srikala
10.00 -10.30 am	Malignant lesions of breast	Dr. Annapurna
10.30 – 11.00 am	Interpretation of Screening Mammograms	Dr. Jwala Srikala
11.00 – 11.15 am	COFFEE BREAK	
11.15- 11.45 am	Signs of early breast cancer	Dr. Annapurna
11.45 – 12.15 pm	Image Gallery	Dr. Jwala Srikala
12.15 – 12.45 pm	Role of radiologist in management of early	
	breast cancer	Dr. Annapurna
12.45 – 1.15 pm	Male breast cancer	Dr. Jwala Srikala
01.15 – 2.00 pm	LUNCH BREAK	
2.00 – 2.30 pm	Interactive session	Dr. Annapurna
2.30 – 3.00 pm	Image Gallery	Dr. Jwala Srikala
3.30 – 4.00 pm	Breast Screening Program	Dr. Annapurna
4.00 -4.30 pm	Image guided procedures	Dr. Jwala Srikala
4.30 – 4.40 pm	Closing Remarks	

Dr.Jwala Srikala , Senior Consultant Radiologist, KIMS Hospital, SecunderabadDr.Annapurna, Senior Consultant Radiologist, Kamineni Hospital, Secunderabad





CONTINUING MEDICAL EDUCATION PROGRAM

Venue

Lecture Gallery 2 GEMS Medical College 29th & 30th July 2017

1st & 2nd Days - Saturday & Sunday



Ragolu, Srikakulam - 532484



CONTINUING MEDICAL EDUCATION PROGRAM

On behalf of the organizing committee for the Continuing Medical Education Program, may I invite you to attend the meeting to be held in the Department of Radiodiagnosis, Great Eastern Medical School & Hospital, Srikakulam, with the theme "A Primer for New Entrants into Radiology".

The program aims to offer a motivating experience to the beginners in Radiology while listening to excellent teachers of Radiology from reputed Universities.

The Topics include essential Radiologic Anatomy, Basic Techniques, Procedures, Interpretations in Emergency Radiology and Interactive discussions.









Prof. V.R.K.Rao Organizing Chairman

Dr. Siva Sridhar Joint Secretary Dr. Ravi Varma Jaint Secretary

E3-5H

Hospitality: Dr. Giridhar Gopal

Dr. Girtsh

Scientific Committee

🔯 balivada.srinu@gmail.com

9493632186



TIME	PROGRAMME	DOCTOR NAME
08.00 - 08.30	REGISTRATION	
08.45 - 9.00	Introduction about the Impact Program.	Dr.V.R.K.Rao
09.00 - 9.20	X rays Properties & Interaction with matter	Dr.Lakshmi Kanth
09.20 - 9.40	Scattering, effects, prevention, ALARA	Dr. Lakshmi Kanth
09.40 - 10.00	Radiation units, Dose	D. Siva Sridhar
10.00 - 10.20	Pregnancy & Radiation	Dr.V.R.K.Rao
10.20 - 10.40	X ray Tube, Image Intensifier construction	Dr. Satish Babu
10.40 - 11.00	Intensifying Screen, Grids	Dr. Satish Babu
11.00 - 11.15	Tea Break	
11.15 - 11.30	Contrast media & Reactions	Dr.Giridhar Gopal
11.30 - 12.00.	Reading Abdomen X ray	Dr. Varma
12.00 - 12.20.	Barium swallow, meal, follow through, enema	Dr. Siva Sridhar
12.20 - 01.00	Liver segments, Gastro esophageal junction.	Dr.Girish
01.00 - 01.30	IVU, MCUG - Anatomy of Kidneys & Urethra	Dr.Siva Sridhar
01.30 - 02.00	Lunch Break	
02.00 - 02.20	Hysterosalpingography, Sialography, Sinography	Dr. Siva Sridhar
02.20 - 02.40	Reading Chest Radiograph - Lung segments	Dr.Lakshmi Kanth
02.40 - 03.00	Pleural effusion, pericardial effusion	Dr.Lakshmi Kanth
03.00 - 03.20	Signs in Chest radiograph	Dr. Lakshmi Kanth
03.20 - 03.40	Collapse lung	Dr. Girish
03.40 - 04.00	CT Anatomy of Chest	Dr.Girish
04.00 - 04.15	Tea Break	
		Dr. Satish Babu
04.15 - 04.30	Shoulder, Rotator Cuff anatomy	Ditancian Pubu
04.15 - 04.30 04.30 - 04.45	Carpal, Tarsal bones	Dr. Satish Babu



SCIENTIFIC PROGRAMME	30th July 2017 (Sunday)
CIENTIFIC PROGRAMME	30th July 2017 (Sunday)

TIME	PROGRAMME	DOCTOR NAME
08.45 - 9.00	Reading Skull X ray	Dr. Lakshmi Kanth
09.00 - 9.40	CT & MR Anatomy of Brain	Dr.Lakshmi Kanth
09.40 - 10.40	Approach to Stroke diagnosis	Dr. Satish Babu
10.40 - 11.00	SPINE - MRI Interpretation	Dr.Siva Sridhar
11.00 - 11.15	Tea Break	
11.15 - 11.35	Emergency Ultrasound - Chest	Dr. Varma
11.35 - 12.00	Neurosonogaphy - Anatomy-Germinal matrix hemorrhage	Dr.Girish
12.00 - 12.20	Mammography, Principles, Technique, Normal appearance	Dr. Lakshmi Kanth
12.20 - 12.40	Doppler - Wave forms	Dr. Satish Babu
12.40 - 01.00	Deep vein thrombosis	Dr. Satish Babu
01.00 - 02.00	Lunch Break	
02.00 - 03.00	Acute abdomen - Imaging	Dr. Girish
03.00 - 03.30	Blunt abdominal trauma-Liver, Spleen, Kidneys	Dr. Varma
03.30 - 03.45	Pulmonary embolism	Dr.Lakshmi Kanth
03.45 - 04.00	Pneumothorax, pneumomediastinum	Dr.Lakshmi Kanth
04.00 - 04.20	Esophageal atresia & Intussusception	Dr. Lakshmi Kanth
04.20 - 04.30	Tea Break	
04.30 - 05.00	Polytrauma	Dr. Girlsh
05.00 - 05.10	Closing Remarks	Dr. V. R. K. Rao

CME CURRENT TRENDS IN TREATMENT OF MALARIA

ate : 19-10-2016		Tenue : Lecture Gallery
DATE / TIME	TOPIC	FACULTY
19-10-2016 9.30 a.m - 9.45 a.m.	Inauguration	Principal & Medical Superintendent
19-10-2016 9.45 a.m - 10.45 a.m.	Overview of Malaria	Dr. V. Priya Assistant Professor General Medicine
19-10-2016 10.45 a.m - 11.00 a.m.	TEA BRE	AK
19-10-2016 11.00 a.m - 11.45 a.m.	Traditional antimalarials	Dr.K. Sudheer Associate Professor GeneralMedicine
19-10-2016 11.45 a.m - 1.00 p.m.	Artemisinins & combined treatment (ACT)	Dr. R.V.S.N. Sarma Guest faculty - Chennai
19-10-2016 1.00 p.m - 2.00 p.m.	LUNCH	
19-10-2016 2.00 p.m - 3.00 p.m.	Resistance issues & special reference to Falciparum Malaria	Dr. R.V.S.N. Sarma Guest faculty - Chennai
19-10-2016 3.00 p.m - 3.30 p.m.	Interaction & Feed Back	
19-10-2016 3.30 p.m - 4.00 p.m.	Valedictory	

Copy to:

- 1. Dr. Bhaskara Rao garu
- 2. Adwik garu
- 3. Ram Mohan garu
- 4. Medical Superintendent
- 5. All of the above faculty
- 6. All Notice boards
- 7. Office file

Justifiedy -

PRINCIPAL -Great Eastern Medical School&Hospital Ragolu, Srikakulam -532 484



GREAT EASTERN MEDICAL SCHOOL & HOSPITAL RAGOLU, SRIKAKULAM

C.M.E MEDICAL EDUCATION



Wednesday, May 4, 2016

Time: 8.A.M. to 5 P.M.

Venue: Lecture Gallery-1

Dr. Siraz Mustafa Ausavi Co-ordinator Dr. Satyasai Panda Co- coordinator

Dr. I.Jyothi Padmaja Principal

Registration	
Inauguration & Preview	
TOPIC	FACULTY
INTERNAL ASSESSMENT	
Introduction, Planning of assessment	Dr.I.Jyothi Padmaja Professor of Microbiology GEMS
OSPE	Dr.Siraz Mustafa Ausav Professor & HOD Anatomy GEMS Co Ordinator ME Cell GEMS
	Dr. Satya Sai Panda Professor & HOD Forensic Medicine GEMS Co co- Ordinator ME Cell
OSCE	Dr. K.Vijaya Kumar Professor of Pulmonary Medicine AMC, Vizag Convenor, Regional Medical Educational Center AMC, Vizag
Quality Assurance	Dr. V. Sunitha Professor & HOD Anatomy MIMS Co Ordinator MF. Cell MIMS
INTERACTION	
	Inauguration & Preview TOPIC INTERNAL ASSESSMENT Introduction, Planning of assessment OSPE OSCE Quality Assurance

TEACHING LEARING METHODS

11.30A.M to 12.15P.M	LARGE GROUP	Professor of Microbiology AMC, Vizag Member MF, cell
12.15P.M to 01.00P.M	SMALL GROUP	Dr.I.Jyothi Padmaja
01.00 P.M to 01.30P.M	INTERACTION	
	LUNCH	
02.00 P.M to 03.00 P.M	TEACHING LEARING AIDS	Dr. V. Sunitha
03.00P.M to 03.30 P.M	INTERACTION	
03.30P.M to 04.15 P.M	MCI REFORMS	Dr. K. Vijaya Kumar
04.15P.M to 04.45 P.M	Interaction & Feed Back	
04,45P,M to 05,00 P,M	Conclusion & Remarks	

- For Registration contact :7680945311
- No Registration Fee
- · Applied to Andhra Pradesh Medical Council For Credit Points